

www.environment-agency.gov.uk

Doses from the consumption of Cardiff Bay flounder containing organically bound tritium



The Environment Agency is the leading public body protecting and improving the environment in England and Wales.

It's our job to make sure that air, land and water are looked after by everyone in today's society, so that tomorrow's generations inherit a cleaner, healthier world.

Our work includes tackling flooding and pollution incidents, reducing industry's impacts on the environment, cleaning up rivers, coastal waters and contaminated land, and improving wildlife habitats.

This report is the result of research commissioned and funded

Published by:

Environment Agency, Rio House, Waterside Drive, Aztec West, Almondsbury, Bristol, BS32 4UD Tel: 01454 624400 Fax: 01454 624409 www.environment-agency.gov.uk

ISBN: 1844323188 © Environment Agency January 2005 All rights reserved. This document may be reproduced with prior permission of the Environment Agency.

The views expressed in this document are not necessarily those of the Environment Agency.

Further copies of this report are available from: The Environment Agency's National Customer Contact Centre by emailing enquiries@environment-agency.gov.uk or by telephoning 08708 506506.

Author(s):

A Hodgson, J E Scott, T P Fell, J D Harrison Dissemination Status: Publicly available Keywords: Organically bound tritium;

Research Contractor:

NRPB, Chilton, Didcot, Oxon, OX11 0RQ Tel: 01235 831600

Environment Agency's Project Manager: Clive Williams, Head Office

Science Project reference: SC020042/SR

Science at the Environment Agency

Science underpins the work of the Environment Agency, by providing an up to date understanding of the world about us, and helping us to develop monitoring tools and techniques to manage our environment as efficiently as possible.

The work of the Science Group is a key ingredient in the partnership between research, policy and operations that enables the Agency to protect and restore our environment.

The Environment Agency's Science Group focuses on five main areas of activity:

- Setting the agenda: To identify the strategic science needs of the Agency to inform its advisory and regulatory roles.
- Sponsoring science: To fund people and projects in response to the needs identified by the agenda setting.
- Managing science: To ensure that each project we fund is fitforpurpose and that it is executed according to international scientific standards
- **Carrying out science:** To undertake the research itself, by those best placed to do it either by in-house Agency scientists, or by contracting it out to universities, research institutes or consultancies.
- **Providing advice:** To ensure that the knowledge, tools and techniques generated by the science programme are taken up by relevant decision-makers, policy makers and operational staff.

Executive summary

International Commission on Radiological Protection (ICRP) dose coefficients for the ingestion of organically bound tritium (OBT) by human adults and children are intended for general application to unspecified forms of OBT in diet and may not be applicable to intakes of a specific form of OBT. However fish caught in Cardiff Bay have had unexpectedly high levels of tritium, which has been attributed to the different chemical form of OBT, although the mechanisms of accumulation are not fully understood. This study was conducted to determine the uptake and retention of tritium in adult rats after administration as either tritiated water (HTO) or OBT found in dried flounder flesh from fish caught in Cardiff Bay to assess whether the ICRP dose coefficients are applicable to OBT in fish caught in the Bay.

Two components of retention were obtained in either the HTO or OBT uptake experiment. The first component, attributable to tritium equilibrating with body water, had a half-time of retention of 3 days in each case, and accounted for 97% of the intake as tritiated water and 70% after intake of OBT in flounder. The results were consistent with the rapid breakdown of a large proportion of the flounder OBT to tritiated water. The second component of retention, attributable to OBT in rat tissues, accounted for 3% of tritium intake as tritiated water and 30% after intake as flounder OBT; the half-time of retention were 10 and 25 days respectively. The results obtained for tritiated water are consistent with published animal data and correlate with the ICRP assumptions. The results for the OBT experiment suggest that appropriate assumptions for retention in adults are 70% with a 10-day half-time and 30% with a 100-day half-time. These assumptions result in an ingestion dose coefficient of 6 x 10^{-11} Sv/Bq. This is slightly greater than the ICRP value for OBT ingestion by adults of 4.2×10^{-11} Sv/Bq.

In conclusion, it is proposed that a revised dose coefficient of 6 x 10⁻¹¹ Sv/Bq⁻¹ should be applied to OBT in flounders caught in Cardiff Bay. It is also proposed that this dose coefficient should be applied to all ingestion intakes by adults relating to this source of exposure, unless specific information is available showing that a significant proportion of the intake is HTO. The same proposals apply to dose coefficients derived here for flounder OBT consumption by children.

Contents

Executive summary Contents		4
		5
Intro	duction	6
Meth	ods	7
2.1	Animals	7
2.2	Tritium	7
2.3	Administration of tritium	7
	2.3.1 Tritiated water experiment	7
	2.3.2 Organically bound tritium experiment	7
2.4	Radiochemical analysis	8
2.4.1	Sample preparation	8
	2.4.2 Tritium analysis by combustion	8
2.5	Calculation of dose coefficient	8
Resul	ts and observations	9
3.1	Tritiated water experiment	9
	3.1.1 Whole body retention	9
	3.1.2 Organ retention	10
3.2	Organically bound tritium experiment	10
	3.2.1 Whole body retention	10
	3.2.2 Organ retention	11
Analy	vsis and discussion	12
Conc	lusions	16
ferend	ces	17
ossary	v of terms	19
t of a	bbreviations	20
	Intro Meth 2.1 2.2 2.3 2.4 2.4.1 2.5 Resul 3.1 3.2 Analy Conc ference ossary	Introduction Methods 2.1 Animals 2.2 Tritium 2.3 Administration of tritium 2.3.1 Tritiated water experiment 2.3.2 Organically bound tritium experiment 2.4 Radiochemical analysis 2.4.1 Sample preparation 2.4.2 Tritium analysis by combustion 2.5 Calculation of dose coefficient Results and observations 3.1 Tritiated water experiment 3.1.1 Whole body retention 3.1.2 Organ retention 3.2 Organically bound tritium experiment 3.2.1 Whole body retention

6

1. Introduction

Tritium is routinely released into the environment from nuclear installations and radiochemical laboratories. In the UK, the greatest discharges are from the nuclear fuel reprocessing plant at Sellafield in Cumbria, the tritium production plant at Chapelcross in Dumfriesshire and the radiochemical laboratories at Cardiff operated by GE Healthcare plc (EA, EHSNI, Food Standards Agency and SEPA, 2004).

The GE Healthcare plant at Cardiff discharges much less tritium than the other nuclear installations, but it is of different chemical forms. The liquid discharges into the Severn estuary from the GE Healthcare plc plant contain a variety of forms of organically bound tritium (OBT) as well as tritiated water (Williams *et al.*, 2001). The tritium in liquid discharges from the two nuclear installations is dispersed in the environment as tritiated water (HTO).

OBT discharges from the GE Healthcare plant are considered responsible for the unexpectedly high levels of tritium in fish caught in Cardiff Bay, although the mechanisms of accumulation are not fully understood (Lambert, 2001; Williams *et al.*, 2001). Concentrations of tritium in fish flesh have been shown to be more than two orders of magnitude greater than concentrations in sea water, with tritium present in fish mainly as OBT (Lambert, 2001; Williams *et al.*, 2001; EA, EHSNI, Food Standards Agency and SEPA, 2004).

Doses for people eating fish containing tritium are calculated using dose coefficients (Sv per Bq of intake) published by the International Commission on Radiological Protection (ICRP, 1993). The calculated dose coefficients for ingestion of tritiated water or OBT assume that absorption of tritium from the alimentary tract to blood is complete, and that tritium is then uniformly distributed throughout all body tissues.

Two components of retention are assumed in each case. These apply to tritiated water in the body water pool and to tritium that is incorporated into organic molecules in body tissues in a non-exchangeable form (i.e. OBT). For intakes of tritiated water, the two components are assumed to account for 97 per cent and 3 per cent of tritium reaching the blood, with half-times of retention in adults of 10 days and 40 days, respectively. These assumptions are based on human data (ICRP, 1993; Harrison et al., 2002). For intakes of OBT by adults, the same half-times of retention are applied to equal proportions of tritium reaching the blood; i.e. it is assumed that 50 per cent of tritium is non-exchangeably incorporated into organic molecules in body tissues. Substantial uncertainty is associated with this estimate of incorporation of tritium into OBT in body tissues after intake of OBT because it is based on the behaviour of selected chemical forms of OBT in animals (ICRP, 1993; Harrison et al., 2002). In practice, neither the proportion of tritium incorporated into body OBT nor the half-time of retention of 40 days may be applicable to intakes of a specific form of OBT.

In this study, the retention of tritium in adult rats has been determined after administration of either tritiated water or flounder flesh containing tritium. The results have been used to comment on the applicability of the ICRP dose coefficient for ingestion of OBT to the specific case of people eating flounders caught in Cardiff Bay.

2. Methods

2.1 Animals

The animals used were female rats (Fischer 344, Harlan Ltd, UK), aged between 17 and 25 weeks, and weighing about 200 g at the time of exposure. The rats were maintained in social groups other than when they were being fed individually. Water was freely available at all times. Food (Type RMI, Special Diet Services, Witham, Essex, UK) was freely available other than when the rats were being fed fish.

All procedures were carried out in accordance with the Animals (Scientific Procedures) Act 1986.

2.2 Tritium

A calibrated tritiated water standard obtained from Packard Bioscience Ltd, UK was used at a concentration of 33 kBq/ml.

OBT was provided in the form of environmentally contaminated freeze-dried Cardiff Bay flounder (~150 g) obtained from the Centre for Environment, Fisheries and Aquaculture Science (CEFAS, Lowestoft, UK).

Harwell Scientifics Ltd measured the mean dry weight concentration of OBT in six samples of the fish as 32.9 ± 1.7 Bq/g. As the dry to wet weight ratio for this sample was 0.21 (data supplied by CEFAS), then the mean wet weight concentration of OBT was about 7 Bq/g. This was considerably lower than the 27 Bq/g reported recently in RIFE (Food Standards Agency and SEPA, 2002). This low concentration of tritium in the fish imposed limits on the scope of the study.

2.3 Administration of tritium

2.3.1 Tritiated water experiment

Rats were hand-held and conscious while 0.1 ml aliquots of tritiated water were administered from an automatic micropipette into their mouths. Animals to be killed at later time points received additional aliquots, up to a maximum of 1 ml over a period of 3 hours. Table 3.1 gives administered radioactivities.

Animals were placed directly into gridded cages for the first week to prevent them coming into contact with their urine and faeces. They were killed in groups of four at intervals of up to 20 days after exposure.

2.3.2 Organically bound tritium experiment

Powdered freeze-dried fish was administered to rats by two methods.

For rats subject to early kill times, the fish was suspended in a gelatine solution and administered via gavage to conscious animals. The animals were kept in gridded cages and killed in groups of four at intervals of 1 and 3 days after exposure. Table 3.3 gives the administered mass of dried fish and its tritium content.

The mass of fish that rats allocated to later kill times (6, 10, 20 and 40 days) needed to consume to ensure measurable tritium levels (based on estimated retention) proved too large for administration by gavage. Instead, the freeze-dried fish was added to a dilute preparation of strawberry-flavoured jelly (40:60 weight/weight) and fed to individual animals in measured quantities. The strawberry jelly served to present the fish as a solid mixture and to disguise its taste.

Animals to be killed after 6 and 10 days consumed about 3 g of fish during a single night, while those in the 20 and 40-day groups consumed about 4 g of fish during each of three or four consecutive nights (see Table 3.3). For simplicity, all intakes were assumed to have occurred at the same time (Day 0) and the prolonged administration to 20 day and 40 day groups was not taken into account. This could have overestimated the retention at these time points. During the day, the animals were returned to gridded cages and given their normal diet. One week after receiving their final feed of fish, the animals were returned to normal stock cages.

2.4 Radiochemical analysis

2.4.1 Sample preparation

Measurements relate to retention in the whole animal, except that separate analyses were undertaken for liver, gastrointestinal tract, ovaries, kidneys and pelt for two animals from two groups (6 and 20 days after administration).

The pelts were removed from all animals to avoid problems during sample homogenisation and combustion. The whole body was then homogenised, apart for the four animals that were dissected further before the remaining carcass was homogenised.

All samples, including the pelts, were weighed before being frozen as soon as possible in sealed plastic bags to prevent the loss of tritium and to preserve the sample.

The total tritium in a sample is the sum of tritiated water and OBT. This was determined by a combustion technique carried out on the wet sample. A duplicate portion of the sample was then freeze-dried to remove tritiated water and the OBT content determined by combustion of the dried sample. The tritiated water content was taken to be the difference between the two results and was not measured directly.

2.4.2 Tritium analysis by combustion

A sub-sample of known weight (approximately 1 g of tissue) was combusted in an oxygen-rich atmosphere in the presence of a copper oxide catalyst. Under these conditions, the hydrogen species present are converted to water vapour. They were then selectively trapped in a series of gas bubblers containing dilute nitric acid. Aliquots of known weight are assessed for their tritium content by liquid scintillation counting. The total recovered tritium was calculated from the total weights of the respective trapping solutions.

Samples were analysed by Harwell Scientifics Ltd using the UKAS-accredited method for the determination of total tritium and OBT in environmental samples.

2.5 Calculation of dose coefficient

8

The computer code used for calculating the dose coefficient of the form of OBT present in flounder was PLEIADES (Program for LinEar Internal Age-dependent DosES). PLEIADES has been used for calculations undertaken by the ICRP and has been quality assured against codes used by the Oak Ridge National Laboratory (ORNL) in the USA and Bundesamt für Strahlenschutz (Federal Office for Radiation Protection) in Germany.

3. Results and observations

3.1 **Tritiated water experiment**

3.1.1 Whole body retention

Table 3.1 shows the whole body retention of total tritium and OBT for the rats. The data have been corrected to include the activity associated with the pelt and the organs removed from some of the animals (see section 2.4.1).

The results from the separate analysis of pelts for the day 6 and day 20 groups were used to adjust whole body retention data; the day 6 value was used for the day 1 and day 3 groups and the mean of the day 6 and day 20 values for the day 10 group. The OBT and total tritium content of the pelt was less than 1 % of the carcass content at both 6 and 20 days.

A single exponential function was fitted to the whole body retention data for OBT (Figure 3.1) using the model-fitting program, ModelMaker (ModelKinetix, UK). The best fit to the data was obtained with a 3 per cent component (2.9 \pm 0.2%) retained with a half-time of about 10 days (rate of $0.066 \pm 0.009 \text{ d}^{-1}$).

Two exponential components fitted the data for total tritium retention (Figure 3.2); the second was constrained to relate to tritium incorporated into OBT, i.e. 3 per cent with a 10-day half-time. The total tritium data imply that, after administration as tritiated water, 97 per cent behaved as tritiated water and was lost from the body with a half-time of 3 days (rate of $0.230 \pm 0.005 \text{ d}^{-1}$), corresponding to the turnover of body water. A small proportion, estimated as 3 per cent, was incorporated into organic molecules and retained with a half-time estimated as 10 days.

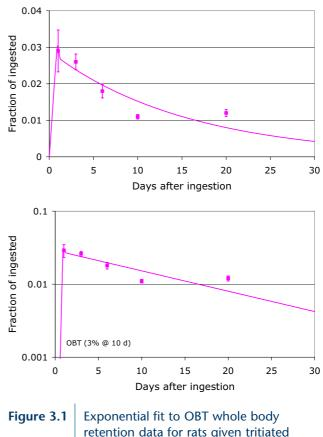


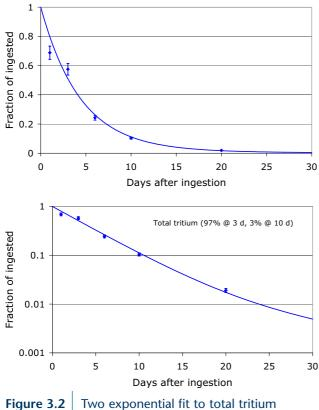


Table 3.1 V	Vhole body r	retention of tritium	in adult rats	given tritiated water
-------------	--------------	----------------------	---------------	-----------------------

		Fraction of total administered activity retained*		
Time (days)	Activity administered (Bq)	Total tritium	OBT	
1	3,300	0.69 ± 0.05	0.029 ± 0.006	
3	3,300	0.58 ± 0.04	0.026 ± 0.002	
6	6,600	0.24 ± 0.02	0.018 ± 0.002	
10	16,600	0.10 ± 0.01	0.011 ± 0.001	
20	33,200	0.019 ± 0.002	0.012 ± 0.001	

*Mean of four animals + SD

1



Higure 3.2 Two exponential fit to total tritium whole body retention data for rats given tritiated water

3.1.2 Organ retention

Table 3.2 shows the relative concentrations of total tritium and OBT in organs analysed separately for the day 6 and day 20 groups. Concentrations are expressed relative to a whole body concentration of 1 at each time point.

Due to financial constraints on analysis costs, the values given are the mean of the results for two animals. Errors have not therefore been determined and the values should be interpreted with caution. The results show a maximum variation in the concentrations of total tritium and OBT between organs of a factor of about 3.

3.2 Organically bound tritium experiment

3.2.1 Whole body retention

Table 3.3 shows the whole body retention of total tritium and OBT after administration of fish containing OBT (fish-OBT). The data have been corrected to include the activity associated with the pelt and the organs removed from some of the animals (see section 2.4.1).

The results from the separate analysis of pelts for the day 6 and day 20 groups were used to adjust the

whole body retention data; the day 6 value was used for the day 1 and day 3 groups and the mean of the day 6 and day 20 values for the day 10 group. The OBT and total tritium content of the pelt was less than 1 % of the carcass content at both 6 and 20 days.

Table 3.2	Relative concentrations of total tritium			
	and OBT in rat organs/tissues analysed			
separately at 6 and 20 days after ra				
	given tritiated water*			

	Total tritium		ОВТ	
Organ	6 day	20 day	6 day	20day
Whole body	1.0	1.0	1.0	1.0
Liver	1.9	1.2	1.2	1.4
Pelt	1.1	0.8	1.4	1.5
Kidneys	1.5	1.0	0.9	1.3
Gastrointestinal tract	0.8	1.1	0.6	0.5
Ovaries	0.6	1.0	ND	ND

ND = Not determined (sample lost or below limit of detection of 0.05 Bq/q)

*Normalised to values of 1 for whole body concentrations; mean of two results.

Table 3.3	Whole body retention of tritium in
	adults rats fed fish-OBT

	Amount of dried fish/activity administered		Fraction admin activity r	istered
Time (days)	g	Bq	Total tritium	OBT
1	0.5	16	0.92 ± 0.44	0.65 ± 0.03
3	1.0	33	0.64 ± 0.25	0.39 ± 0.14
6	3.0	100	0.38 ± 0.07	0.22 ± 0.04
10	3.0	100	0.35 ± 0.08	0.21 ± 0.04
20	12.5	400	0.17 ± 0.02	0.15 ± 0.03
40	15.0	500	0.10 ± 0.01	0.08 ± 0.01

*Mean of four animals ± SD

Like the tritiated water experiment described in section 3.1, retention as OBT was considered first. Two exponentials were required to obtain a fit to the data (Figure 3.3).

These data suggest that a large proportion (about 75 per cent) of the administered OBT was broken down rapidly and that the remaining 25 per cent (25.8 \pm 3.8%) was incorporated into rat tissue OBT and retained with a half-time of 25 days (rate of 0.028 \pm 0.005 d⁻¹).

This half-time value was then applied to the total tritium whole body retention data and a fit obtained to these data (Figure 3.4). Constraining only the half-time of the second component, the fit obtained was

70 per cent with a day 3 half-time and 30 per cent with a day 25 half-time.

The data obtained for the whole body retention of tritium in rats given dried fish containing OBT are consistent with about 70 per cent ($69.3 \pm 3.4\%$) behaving as tritiated water and exhibiting a half-time of about 3 days (rate of 0.221 ± 0.019 d⁻¹), and about 30 per cent incorporated into non-exchangeable OBT in rat tissues and retained with a half-time of about 25 days.

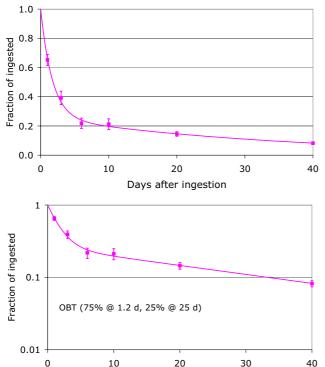
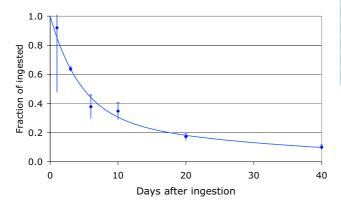
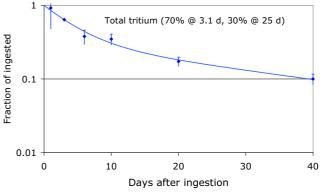
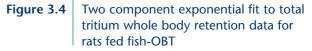


Figure 3.3 Two component exponential fit to OBT whole body retention data for rats fed fish-OBT

Days after ingestion







3.2.2 Organ retention

Table 3.4 gives values for the relative concentrations of total tritium and OBT in organs analysed separately for the day 6 and day 20 groups. Concentrations are expressed relative to a whole body concentration of 1 at each time point.

Due to financial constraints on analysis costs, the values given are the mean of the results for two animals. Errors have not therefore been determined and the values should be interpreted with caution. The results show a maximum variation in the concentrations of total tritium and OBT between organs of a factor of 2–3.

Table 3.4Relative concentrations of total tritium
and OBT in rat organs/tissues analysed
separately at 6 and 20 days after rats
fed fish-OBT*

	Total tritium (Bq/g)		OBT (Bq/g)	
Organ	6 day	20 day	6 day	20day
Whole body	1.0	1.0	1.0	1.0
Liver	1.8	0.9	2.0	0.8
Pelt	0.8	0.9	0.9	0.8
Kidneys	ND	ND	ND	ND
Gastrointestinal tract	0.7	0.4	1.2	0.4
Ovaries	ND	ND	ND	ND

ND = Not determined (sample lost or below limit of detection of 0.05 Bq/g)

*Normalised to values of 1 for whole body concentrations; mean of two results.

4. Analysis and discussion

The objective of this study was to determine whether the ICRP dose coefficient for the ingestion of OBT by adults is applicable to the specific form of OBT in flounder fish from Cardiff Bay and, if not, to derive a more appropriate value based on experimental data.

To assess likely doses from this form of OBT, the retention of tritium in rats was measured after:

- feeding them tritium as either tritiated water or OBT in dried flounder flesh (fish-OBT);
- obtaining data for the total tritium and OBT components of retention.

The results suggested two exponential components of retention in each case (Table 4.1).

Table 4.1	Tritium retention in the rat after
	ingestion as tritiated water and OBT

	First com	ponent	Second component		
Form of tritium intake	Half-time Fraction (days)				
Tritiated water	0.97	3	0.03	10	
Intake as fish-OBT	0.70	3	0.30	25	

The values obtained for retention after administration of tritiated water are consistent with published animal and human data (Takeda and Kasida, 1979; Hill and Johnson, 1993; Harrison *et al.*, 2002), which suggest incorporation of 1–5 per cent into non-exchangeable OBT in body tissues. The more rapid loss of tritiated water and OBT components from the rats than from humans is also consistent with published data (Takeda and Kasida, 1979; Hill and Johnson, 1993; Harrison *et al.*, 2002).

Comparison of the half-times obtained for rats given tritiated water of about 3 days for the first component and 10 days for the second component with the values used by ICRP (1993) for adult man of 10 and 40 days, respectively, suggests that turnover of both components is about four times slower in humans than in rats.

The rat data for the retention of tritium after administration of dried flounder flesh are generally consistent with the limited published data on the behaviour of different forms of OBT in animals (Hill and Johnson, 1993; ICRP, 1993; Harrison *et al.*, 2002). Animal studies comparing the incorporation of tritium into OBT in body tissues after the intake of tritiated water and OBT found that 3–30 times more OBT is present after intake of OBT (Kirchman *et al.*, 1977; Rochalsak and Szot, 1977; Pietrzak-Flis *et al.*, 1978; Mewissen *et al.*, 1979; Takeda, 1982, 1991; Takeda *et al.*, 1985; Komatsu *et al.*, 1990; Rodgers, 1992).

ICRP (1993) concluded, from available evidence, that the assumption of 50 per cent uptake into OBT in body tissues after intake of OBT was conservative. The ICRP dose coefficient for OBT was intended as a general value for application to unspecified dietary intakes. Hence, it is reasonable to assume that a halftime of 40 days should apply to the OBT component in adult man, like the OBT formed after intake of tritiated water.

This half-time was based on the turnover of carbon in the body and is consistent with human data on OBT retention after intakes of tritiated water. Thus, a rounded value of 40 days for adults was obtained from estimates of a daily dietary intake of 300 g/day and a total carbon content of 'reference man' of 16 kg (ICRP, 1975). However, this is an average value, representing a range of half-times for the turnover of different organic molecules.

Assuming that a four-fold difference in retention times between rats and humans applies to OBT in body tissues after ingestion of flounder (Table 4.1), as for HTO and for OBT formed after ingestion of HTO, the value of 25 days in rats corresponds to a value of 100 days in humans. It also seems reasonable to assume that the proportion of tritium incorporated into OBT in body tissues after ingestion of flounder is 30% in humans as for rats; the 50% value used by ICRP (1993) for unspecified forms of OBT was also based on animal data.

For a limited number of animals given either tritiated water or OBT in dried flounder, data were obtained on the retention of tritium in separate organs. This was done to determine whether the distribution of tritium between organs might be different after ingestion of tritium in flounder, such that the standard assumption of uniform distribution of activity between tissues may not be applicable. In each case, the results showed variations between organs in concentrations of total tritium and OBT of factors of up to 2–3. This finding was consistent with published animal data (ICRP, 1993: Harrison *et al.*, 2002).

Table 4.2 shows the ICRP dose coefficients for the ingestion of tritiated water and OBT by adults, together with value obtained here for the ingestion of OBT in flounder flesh. The standard ICRP value for OBT of 4.2×10^{-11} Sv/Bq increases by 40 per cent to 6.0×10^{-11} Sv/Bq when it is assumed that half-times of 10 days and 100 days apply to components in human tissues that account for 70 and 30 per cent, respectively, of the tritium intake in flounder.

However, this higher value takes no account of the presence of tritiated water in flounder flesh. If 90 per cent of the tritium in flounders is OBT and 10 per cent is tritiated water (Lambert, 2001; Williams et al., 2001; EA, EHSNI, Food Standards Agency and SEPA, 2003) with adult dose coefficients of 6.0 x 10⁻¹¹ and 1.8×10^{-11} Sv/Bq, respectively, then the overall dose coefficient for tritium in flounders could be taken as 5.6×10^{-11} Sv/Bq. The data on which the OBT value is based are not considered to be sufficiently robust to warrant this adjustment and it is proposed here that a value of 6.0 x 10⁻¹¹ Sv/Bg should be applied to the total tritium content of flounder. Furthermore, it is proposed that, in the absence of specific information for other food materials, this dose coefficient should be applied to all ingestion pathways relating to this source of exposure, unless it is known that the intake is of a higher proportion of tritiated water.

These ICRP dose coefficients (Table 4.3) show that, despite more rapid loss from the body, values for younger children are greater than those for adults due to their smaller body mass. Table 4.3 also shows calculated values for the ingestion of flounder OBT. These assume that components of 70 and 30 per cent behave as tritiated water and OBT in body tissues as in adults, and that the half-time of retention of OBT from flounder is 2.5 times the ICRP OBT value for each age group.

Human data for exposures of adults to HTO provide evidence for a long-term component of retention of OBT in tissues with a half-time of retention of between 140 days and 550 days (Harrison et al, 2002; Taylor, 2003). Thus, a number of studies have shown two components of OBT retention after intakes of HTO, although in each case the first component had a half-time of less than 40 days (10 - 30 days) so these data do not invalidate the use by ICRP (1993) of a single average value of 40 days to calculate dose coefficients. Specification of components of retention is clearly of importance in the interpretation of urine measurements in retrospective dose assessments. Taylor (2003) applied a half-time of 350 days to 2% of OBT formed after intakes of HTO by adults. The possibility of a long-term component of OBT retention after ingestion of flounder cannot be ruled out by the data obtained in this study. If 2% of OBT in body tissues after consumption of flounder by adults had a half-time of 350 days, with no change to the half-time of 100 days for the remaining OBT, the dose coefficient would be increased to 6.3 x 10⁻¹¹ Sv Bq⁻¹.

Form of Tritum	Component 1		Component 2		Dose
	Fraction	Half-time (days)	Fraction	Half-time (days)	coefficient (Sv/Bq)
ICRP: triated water	0.97	10	0.03	40	1.8 x 10 ⁻¹¹
ICRP: OBT	0.5	10	0.5	40	4.2 x 10 ⁻¹¹
Cardiff Bay flounder	0.7	10	0.3	100	6.0 x 10 ⁻¹¹

 Table 4.2
 Biokinetic assumptions and dose coefficients for ingestion of different forms of tritium by adults

In addition to dose coefficients for the ingestion of tritiated water and OBT by adults, ICRP has published values for intakes by children of different ages (ICRP, 1993). The values for children take account of their smaller mass of body water together with values for daily water balance based on their energy expenditure. Similarly, shorter retention times for the second component are based on carbon content and balance.

Table 4.3	Dose coefficients for tritium ingestion as
	tritiated water and OBT at different ages

Dose coefficients (Sv/Bq x 10 ¹¹)				
Age	ICRP: tritiated water*	ICRP: OBT*	Flounder†	
3 months	6.3	12	-	
1 year	4.8	12	17	
5 years	3.0	7.3	10	
10 years	2.3	5.7	8.2	
15 years	1.8	4.2	6.0	
Adult	1.8	4.2	6.0	

*ICRP dose coefficients are calculated assuming two components of whole body retention. The half-times of retention for intakes at 3 months, 1, 5, 10 and 15 years and by adults are 3.0, 3.5, 4.6, 5.7, 7.9 and 10 days, respectively, for the first component, and 8, 15, 19, 26, 32 and 40 days, respectively, for the second component. For all age groups, the proportions assigned to the two components are 97:3 for intakes of tritiated water and 50:50 for intakes of OBT.

[†]For ingestion of flounder containing tritium, it was assumed that the half-time of the second component is 2.5 times the ICRP value for each age group. The proportions assigned to the two components were 70:30 for all age groups.

In an analysis of uncertainties in the ICRP dose coefficients for tritiated water and OBT, (Harrison *et al.* 2002) used ranges for the uptake of tritium into OBT in body tissues after intake of OBT, and the associated retention times, that encompass the values derived here for OBT in flounder. For OBT ingestion by adults, ranges on central values were taken to be 0.15–0.75 for the proportion of tritium incorporated into OBT in body tissues and 20–200 days for the half-time of retention of this component. The resulting 5th to 95th percentile range in the frequency distribution of the likely value of the dose coefficient for ingestion of OBT by adults was a factor of about 5, with a 50th percentile value of 8.7 x 10¹¹ Sv/Bq.

The difference between this central value and the ICRP value of 4.2×10^{-11} Sv/Bg was largely due to the inclusion in the analysis of uncertainties in the relative biological effectiveness (RBE) of tritium beta particle irradiation. Thus a range of 1–2.5 was assumed for the RBE of tritium compared with gamma rays, while the ICRP dose coefficient was calculated using a radiation weighting factor (w_R) of 1, as applied to all low linear energy transfer (LET) radiations (X-rays, gamma rays, beta particles, etc.). In fact, as discussed by Harrison et al (2002), the values obtained from their uncertainty analysis are strictly dose (Gy Bq⁻¹) x RBE rather than dose coefficients (Sv Bq⁻¹). Considering only uncertainties in biokinetic parameters resulted in a central estimate of 5.6 x 10⁻¹¹ Sv.Bq and a 5–95th percentile range of about a factor of 4.

The most recent report on Radioactivity in Food and the Environment (RIFE-9), compiled by the Centre for Environment, Fisheries and Aquaculture Science (EA, EHSNI, Food Standards Agency and SEPA, 2004), records a critical group dose to high rate fish consumers in the Cardiff area of 24 µSv. Estimates in previous reports from 1997 range from 31 to 64 µSv (MAFF and SEPA, 1998, 1999, FSA and SEPA, 2000, 2001, EA, EHSNI, Food Standards Agency and SEPA, 2002, 2003). The main contributor to dose in each case was tritium in fish.

Values given for tritium concentrations in flounders caught near to the discharge site range from 15 to 54 kBq kg⁻¹, the most recent values being 30 kBq kg⁻¹ (EA, EHSNI, Food Standards Agency and SEPA, 2003) and 15 kBq kg⁻¹ (EA, EHSNI, Food Standards Agency and SEPA, 2004). It should be noted that the 2003 report (RIFE-8), for example, gives the results of the monitoring programme undertaken in 2002 and that the RIFE-9 report reflects the monitoring data from 2003.

The EA, EHSNI, Food Standards Agency and SEPA reports contain extensive tabulated data on concentrations of radionuclides in foods and environmental samples. Table 4.4 shows data from the 2003 and 2004 reports for the critical group consumption rate for fish and the tritium activity concentrations in flounder and gives illustrative doses calculated using the ICRP dose coefficient for OBT and the dose coefficients derived in this report for OBT in flounder.

Table 4.4Doses from the consumption of fish
only, calculated using either the ICRP
dose coefficient for adults or the value
derived in this report, assuming activity
concentrations of tritium in flounder
given in EA, EHSNI, Food Standards
Agency and SEPA (2003 and 2004)
apply to the total consumption of fish
given in those reports.

Year of report	Con- sumption rate for fish (kg y¹)	Activity Consent- tration total tritium (kBqkg ⁻¹)		Dose (µSv)
2003	34	30	4.2 x 10 ⁻¹¹ (ICRP)	43
2003	34	30	6 x 10 ⁻¹¹ (this report)	61
2004	24	15	4.2 x 10 ⁻¹¹ (ICRP)	15
2004	24	15	6 x 10 ⁻¹¹ (this report)	22

The dose estimates given in Table 4.4 allow a straightforward comparison with the dose estimates calculated in previous work (e.g. Lambert, 2001). They show the effect of changing assumptions regarding dose coefficients, as well as the change between 2003 and 2004 in the concentration of tritium in flounder and in the consumption rate for fish. However the calculations in the EA, EHSNI, Food Standards Agency and SEPA reports are more rigorous, taking into account concentrations of tritium and other radionuclides in different dietary components in the calculation of a critical group dose, including different species of fish. Table 4.5 shows the effect of using the dose coefficient derived in this report on the critical group dose given in the 2003 and 2004 reports. Table 4.6 contains the parameters used from RIFE in the calculation of the doses in Table 4.5.

Table 4.5	Doses to the marine critical group from consumption of flounder and other		
	seafood (sole and shellfish).		
	Comparison of the doses given in RIFE		
	using the ICRP dose coefficient and		
	using the dose coefficient derived within		
	this report.		

Year of report	Dose coefficient for tritium Sv/Bq	Total dose quoted in RIFE (µSv)	Dose from tritium (µSv)	Total Dose (µSv)
2003	4.2 x 10 ⁻¹¹ (ICRP)	31	22	31
2003	6 x 10 ⁻¹¹ (this report)		31	40
2004	4.2 x 10 ⁻¹¹ (ICRP)	24	19	24
2004	6 x 10 ⁻¹¹ (this report)		27	33

The dose estimates given in Table 4.5, calculated in accordance with the methodology described in the RIFE reports using the averaged activity concentrations of tritium and other radionuclides in fish derived from measured concentrations in sole, cod and flounder, and included estimates of dose from consumption of shellfish and exposure to external radiation. They show the effect of applying the dose coefficient of 6×10^{-11} Sv Bq⁻¹ to tritium in all seafood consumed from the Cardiff Bay area. The estimates show that the use of this specific dose coefficient for tritium in seafood increases the dose estimate by between 30 and 40%.

	Table 4.6Parameters used from RIFE to calculate the doses from the consumption of fish and shellfish			
	Parameter	2003	2004	
Ī	Consumption	34 kg/y	24 kg/y	
	rate of fish	(RIFE 8 page 206)	(RIFE 9 page 222)	
	Activity	14.7 kBq/kg	16 kBq/kg	
	concentration	(average from value	(average from value	
	in fish	for sole, flounder	for sole and flounder	
		and cod (12, 30	(17 and 15 kBq/kg	
		and 2 kBq/kg	respectively)	
		respectively		
	Consumption	1.4 kg/y	3.8 kg/y	
	rate of shellfish	(RIFE 8 page 206	(RIFE 9 page 222	
		for prawns)	prawns and lobsters)	
	Activity	14 kBq/kg	19 kBq/kg	
	concentration	(RIFE 8 page 138	(RIFE 9 page 151	
	in shellfish	for mussels)	for mussels)	

_ . .

5. Conclusions

The retention of tritium in adult rats was determined after administration as either tritiated water or dried flounder flesh containing OBT. These data gave an ingestion dose coefficient for humans of 6×10^{-11} Sv/Bq for the specific case of tritium in flounders consumed by adults.

This value is subject to uncertainties associated with the application of animal data to the behaviour of tritium in humans. However, the data were internally consistent and the comparison between retention after administration of tritiated water and OBT in flounder strengthened confidence in the extrapolation to humans.

It is proposed that the dose coefficient of 6 x 10⁻¹¹ Sv/Bq should be applied to the total tritium content of flounders, despite observations that a small proportion may be present as tritiated water. It is further proposed that, unless specific information is available showing that a significant proportion of the intake is tritiated water, this dose coefficient should be used, rather than the ICRP generic value for unspecified forms of OBT, for all seafood consumption by adults relating to this source of OBT discharge into Cardiff Bay. The same proposals apply to the dose coefficients derived in this report for flounder OBT consumption by children.

References

- EA, EHSNI, Food Standards Agency and SEPA, 2003. Radioactivity in food and the environment, 2002.
 RIFE – 8. Environment Agency, Environment and Heritage Service, Food Standards Agency and Scottish Environment Protection Agency.
- EA, EHSNI, Food Standards Agency and SEPA, 2004. Radioactivity in food and the environment, 2002.
 RIFE – 9. Environment Agency, Environment and Heritage Service, Food Standards Agency and Scottish Environment Protection Agency.
- Food Standards Agency and SEPA, 2000. *Radioactivity in food and the environment, 1999*. RIFE – 5. Food Standards Agency and Scottish Environment Protection Agency, London and Stirling.
- Food Standards Agency and SEPA, 2001. *Radioactivity in food and the environment, 2000*. RIFE – 6. Food Standards Agency and Scottish Environment Protection Agency, London and Stirling.
- Food Standards Agency and SEPA, 2002. *Radioactivity in food and the environment, 2001*. RIFE – 7. Food Standards Agency and Scottish Environment Protection Agency, London and Stirling.
- Harrison JD, Khursheed A and Lambert BE, 2002. Uncertainties in dose coefficients for intakes of tritiated water and organically bound forms of tritium by members of the public. *Radiation Protection Dosimetry*, 98, pp. 299–311.
- Hill RL and Johnson JR, 1993. Metabolism and dosimetry of tritium. *Health Physics*, 65, pp. 628–647.
- International Commission on Radiological Protection (ICRP), 1975. Report of the Task Group on Reference Man. Publication 23. Pergamon Press, Oxford.
- International Commission on Radiological Protection (ICRP), 1993. Age-dependent doses to members of the public from intakes of radionuclides. Part 2: Ingestion dose coefficients. Publication 67. Annals of the ICRP, 23 (3/4).

- Kirchman R, Charles P, VanBruwaene J and Remy J, 1977. Distribution of tritium in the different organs of calves and pigs after ingestion of various tritiated feeds. *Current Topics in Radiation Research Quarterly*, 12, pp. 291–312.
- Komatsu K, Okumura Y and Sakamoto K, 1990. Radiation dose to mouse liver cells from ingestion of tritiated food or water. *Health Physics*, 58, pp. 625–629.
- Lambert BE, 2001. Invited editorial: Welsh tritium. Journal of Radiological Protection, 21, pp. 333–335.
- MAFF and SEPA, 1998. *Radioactivity in food and the environment, 1997.* RIFE – 3. Ministry for Agriculture, Food and Fisheries and Scottish Environment Protection Agency, London and Stirling.
- MAFF and SEPA, 1999. *Radioactivity in food and the environment, 1998.* RIFE – 4. Ministry for Agriculture, Food and Fisheries and Scottish Environment Protection Agency, London and Stirling.
- Mewissen DJ, Furedi ME, Ugarte AS and Rust JH, 1979. Tritium distribution and incorporation from tritiated water or tritiated precursors of DNA, RNA or proteins. In: *Behaviour of tritium in the environment* (S. Freeman, editor). International Atomic Energy Agency, Vienna. pp. 469487.
- Pietrzak-Flis Z, Radwan J and Judeka L, 1978. Tritium in rabbits after ingestion of freeze-dried tritiated food and tritiated water. *Radiation Research*, 76, pp. 420–428.
- Rochalska M and Szot Z, 1977. The incorporation of organically bound tritium in food into some organs of the rat. *International Journal of Radiation Biology*, 31, pp. 391–395.
- Rodgers DW, 1992. Tritium dynamics in mice exposed to tritiated water and diet. *Health Physics*, 63, pp. 331–337.

Takeda H and Kasida Y, 1979. Biological behaviour of tritium after administration of tritiated water to the rat. *Journal of Radiation Research*, 20, pp. 174–185.

- Takeda H, 1982. Comparative metabolism of tritium in rat after a single ingestion of some tritiated organic compounds versus tritiated water. *Journal of Radiation Research*, 23, pp. 345357.
- Takeda H, 1991. Incorporation and distribution of tritium in rats after chronic exposure to various tritiated compounds. *International Journal of Radiation Biology*, 59, pp. 843–853.

Takeda H, Arai K and Iwakura T, 1985. Comparison of tritium metabolism in rat following single or continuous ingestion of tritium labelled wheat versus tritiated water. *Journal of Radiation Research*, 26, pp. 131–139.

Taylor, DM, 2003. A biokinetic model for predicting the retention of ³H in the human body after intakes of tritiated water. *Radiat. Prot. Dosim.* 105, pp. 225–228

Williams JL, Russ RM, McCubbin D and Knowles JF, 2001. An overwiew of tritium behaviour in the Severn Estuary (UK). *Journal of Radiological Protection*, 21, pp. 337–344.

Glossary of terms

Activity

Attribute of an amount of a radionuclide. Describes the rate at which transformations occur in it. Unit Becquerel, symbol Bq. 1Bq = 1 transformation per second.

Becquerel (Bq)

See activity.

Beta particles

An electron emitted by the nucleus of a radionuclide. The electric charge may be positive, in which case the beta particle is called a positron.

Dose coefficient

Dose coefficients represent the effective dose per unit intake of a radionuclide and the incorporation of risk formulations for the assessments of health detriments.

Effective Dose

The quantity obtained by multiplying the equivalent *dose* to various tissues and organs by a weighting factor appropriate to each and summing the products. Unit sievert, symbol Sv. Frequently abbreviated to *dose*.

Gamma ray

A discrete quantity of electromagnetic energy without mass or charge. Emitted by a radionuclide.

Radiation weighting factor (w_R)

wr values (radiation weighting factors) represent the relative biological effectiveness of the different radiation types, relative to X- or Y-rays, in producing endpoints of ecological significance.

Relative biological effectiveness (RBE)

A relative measure of the effectiveness of different radiation types at inducing a specified health effect, expressed as the inverse ratio of the absorbed doses of two different radiation types that would produce the same degree of a defined biological endpoint.

Sievert (Sv)

See effective dose.

X-ray

A discrete quantity of electromagnetic energy without mass or charge. Emitted by an X-ray machine.



List of abbreviations

CEFAS	Centre for E	Environment,	Fisheries and	Aquaculture	Science
-------	--------------	--------------	---------------	-------------	---------

- IAEA International Atomic Energy Agency
- ICRP International Commission on Radiological Protection
- **OBT** organically bound tritium
- **RBE** relative biological effectiveness
- SD standard deviation
- UKAS United Kingdom Accreditation Service

CONTACTS:

THE ENVIRONMENT AGENCY HEAD OFFICE

Rio House, Waterside Drive, Aztec West, Almondsbury, Bristol BS32 4UD. Tel: 08708 506506

www.environment-agency.gov.uk www.environment-agency.wales.gov.uk

enquiries@environment-agency.gov.uk

ENVIRONMENT AGENCY REGIONAL OFFICES

ANGLIAN Kingfisher House Goldhay Way Orton Goldhay Peterborough PE2 5ZR SOUTHERN Guildbourne House Chatsworth Road Worthing West Sussex BN11 1LD

MIDLANDS Sapphire East 550 Streetsbrook Road Solihull B91 1QT

SOUTH WEST Manley House Kestrel Way Exeter EX2 7LQ

NORTH EAST Rivers House 21 Park Square South Leeds LS1 2QG

NORTH WEST PO Box 12 Richard Fairclough House Knutsford Road Warrington WA4 1HG THAMES Kings Meadow House Kings Meadow Road Reading RG1 8DQ

WALES Cambria House 29 Newport Road Cardiff CF24 0TP



ENVIRONMENT AGENCY CUSTOMER SERVICES LINE



ENVIRONMENT AGENCY F L O O D L I N E



ENVIRONMENT AGENCY EMERGENCY HOTLINE 0800 80 70 60





www.environment-agency.gov.uk

We welcome feedback including comments about the content and presentation of this report.

If you are happy with our service please tell us. It helps us to identify good practice and rewards our staff. If you are unhappy with our service, please let us know how we can improve it.

For further copies of this report or other reports published by the Environment Agency, contact general enquiries on 08708 506 506 or email us on enquiries@environment-agency.gov.uk

